
General Information





KYOCERA AVX continues to develop innovative connectors for the industrial electronics market that provide significant benefits over existing, outdated connector solutions. The latest release is single vertical Wire-to-Board (WTB) contacts that provide cost effective, yet robust discrete wire termination without the expense of an insulator and assembly costs. This new family of top and bottom entry contacts compliments the existing vertical poke home connectors already on the market, providing a lower cost solution without jeopardizing performance.

The new contacts support both solid and stranded wires ranging from 26AWG down to 22AWG and current ratings as high as 8 amps. Due to the mechanical stiffness of the small contact, 26AWG stranded wires may need to be pre-tinned to facilitate insertion. The set of four contacts provide both top and bottom entry for FR4 and metal core printed circuit boards.

APPLICATIONS

- Machine Controls: motors, drives, solenoids, sensors, fans and pumps
- Commercial Buildings: controls, security, fire and sensors
- Smart Grid: meters, breakers and panels
- SSL/LED; bulbs, fixtures, signage and streetlights
- Application notes: refer to 201-01-175

FEATURES AND BENEFITS

- Dual Beam contact provides maximum mechanical stability and wire retention
- Tape and reel packaged for automated SMT placement
- Staged current rating based on AWG, maximum is 8A (22AWG)
- Increased functionality with the single contact placement: multiple contacts and/or specific individual locations

ELECTRICAL

- Voltage Rating: 300V
- Based on placement distance
- Current Rating: See matrix below


• Operating Temperature:

-40°C to +125°C

MECHANICAL

- Contact Material: Phosphor Bronze
- Contact Plating: Tin over Nickel
- Durability: 5 Cycles

HOW TO ORDER



	1X2 Contact Style				
Code	Contact Location	Wire Insertion Direction	Recommended For Board Type	Wire Gauges*	
102	Top Side	Bottom Entry	FR4	22 AWG - 26 AWG	
112	Through Board	Top Entry	FR4	22 AWG - 26 AWG	
122	Top Side	Bottom Entry	Metal Based	22 AWG - 26 AWG	
132	Through Board	Top Entry	Metal Based	22 AWG - 26 AWG	

* 26 AWG stranded wires may require tinning to aid insertion.

Plating Options 006 = Pure Tin All Over



CURRENT RATING

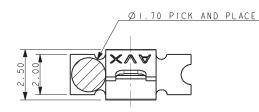
22AWG	24AWG	26AWG
8A	6A	5A

Certification: UL File #E90723

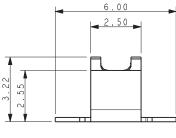


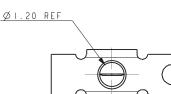
Top Side Contact - Bottom Entry Wire (FR4 Board)

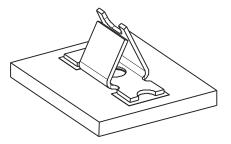
70-9296-001-102-006 9296 VERTICAL MOUNT SMT CONTACT TOP SIDE CONTACT – BOTTOM ENTRY WIRE (FR4 BOARD)



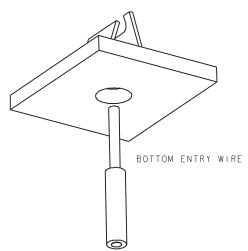






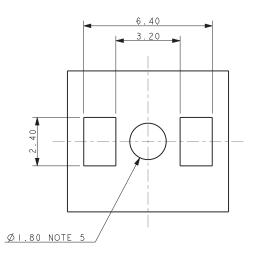


TOP SIDE CONTACT



SUGGESTED PCB LAYOUT

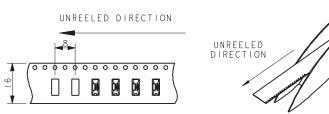
 \sim



NOTES:

- 1. CONTACT MOUNTS ON TOP SIDE OF BOARD, WIRE INSERTED FROM UNDERSIDE OF BOARD.
- 2. STYLE RECOMMENDED FOR FR4 BOARDS WHERE ADDITIONAL CLEARANCE REQUIRED TO CONTACTS AND MOUNTING PADS.
- 3. FOR FURTHER INFORMATION REFER TO ELCO SPECIFICATION 201-01-161 AND APPLICATION NOTES 201-01-175.
- 4. MATERIAL: TIN PLATED PHOSPHOR BRONZE.
- 5. HOLE FOR WIRE INSERTION.
- 6. PACKING IN TAPE AND REEL, 2000 PIECES PER REEL.
- 7. FOR WIRE TRIM DETAILS REFER TO PAGE 121.
- 8. WIRE SIZES REFER TO PAGE 116.
- 9. GENERAL TOLERANCE ±0.10.
- 10. UL REFERENCE E90723 (US AND CANADA).

PACKING DETAILS



QUANTITY 2000 PER REEL

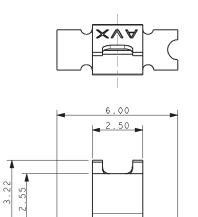
330mm DIAMETER REEL

KIDERRA | The Important Information/Disclaimer is incorporated in the catalog where these specifications came from or available online at www.avx.com/disclaimer/ by reference and should be reviewed in full before placing any order. 1:000

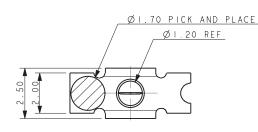


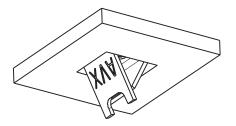
Through Board Contact - Top Entry Wire (FR4 Board)

70-9296-001-112-006 9296 VERTICAL MOUNT SMT CONTACT THROUGH BOARD CONTACT – TOP ENTRY WIRE (FR4 BOARD)

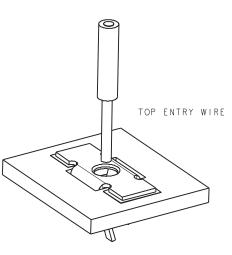




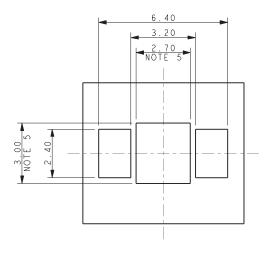




THROUGH BOARD CONTACT



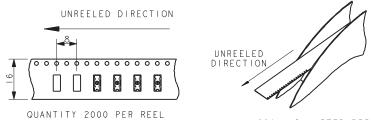
SUGGESTED PCB LAYOUT



NOTES:

- 1. CONTACT MOUNTS THROUGH THE BOARD, WIRE INSERTED FROM TOP SIDE OF BOARD.
- 2. STYLE RECOMMENDED FOR FR4 BOARDS WHERE ADDITIONAL CLEARANCE REQUIRED TO CONTACT AND MOUNTING PADS.
- 3. FOR FURTHER INFORMATION REFER TO ELCO SPECIFICATION 201-01-161 AND APPLICATION NOTES 201-01-175.
- 4. MATERIAL: TIN PLATED PHOSPHOR BRONZE.
- 5. HOLE DIMENSIONS FOR CONTACT.
- 6. PACKING IN TAPE AND REEL, 2000 PIECES PER REEL.
- 7. FOR WIRE TRIM DETAILS REFER TO PAGE 121.
- 8. WIRE SIZES REFER TO PAGE 116.
- 9. GENERAL TOLERANCE ±0.10.
- 10. UL REFERENCE E90723 (US AND CANADA).

PACKING DETAILS



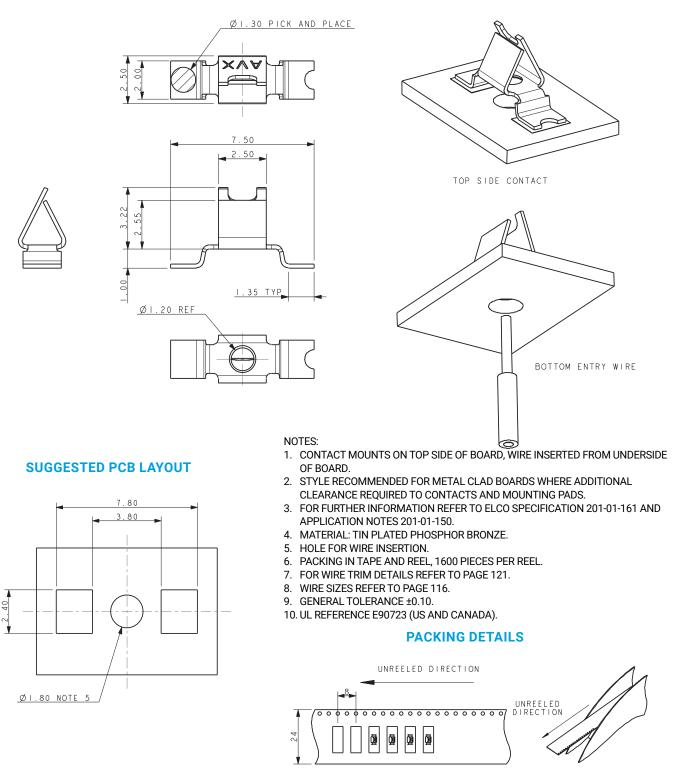
330mm DIAMETER REEL

KUCCERA available online at www.avx.com/disclaimer/ by reference and should be reviewed in full before placing any order.



Top Side Contact - Bottom Entry Wire (Metal Board)

70-9296-001-122-006 9296 VERTICAL MOUNT SMT CONTACT TOP SIDE CONTACT – BOTTOM ENTRY WIRE (METAL BOARD)



QUANTITY 1600 PER REEL 33

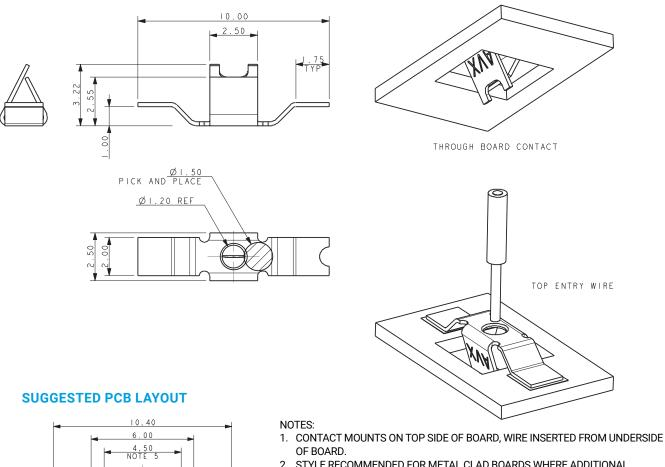
330mm DIAMETER REEL

KUDEERA AV//C available online at www.avx.com/disclaimer/ by reference and should be reviewed in full before placing any order.



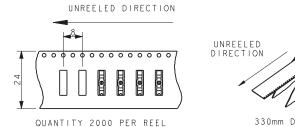
Through Board Contact - Top Entry Wire (Metal Board)

70-9296-001-132-006 9296 VERTICAL MOUNT SMT CONTACT THROUGH BOARD CONTACT – TOP ENTRY WIRE (METAL BOARD)



- 2. STYLE RECOMMENDED FOR METAL CLAD BOARDS WHERE ADDITIONAL CLEARANCE REQUIRED TO CONTACTS AND MOUNTING PADS.
- FOR FURTHER INFORMATION REFER TO ELCO SPECIFICATION 201-01-161 AND APPLICATION NOTES 201-01-175.
- 4. MATERIAL: TIN PLATED PHOSPHOR BRONZE.
- 5. HOLE FOR WIRE INSERTION.
- 6. PACKING IN TAPE AND REEL, 2000 PIECES PER REEL.
- 7. FOR WIRE TRIM DETAILS REFER TO PAGE 121.
- 8. WIRE SIZES REFER TO PAGE 116.
- 9. GENERAL TOLERANCE ±0.10.
- 10. UL REFERENCE E90723 (US AND CANADA).

PACKING DETAILS



330mm DIAMETER REEL

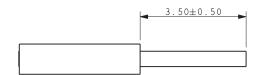
KUDEERA available online at www.avx.com/disclaimer/ by reference and should be reviewed in full before placing any order.

.40




Wire Trim Details

9296 VERTIAL MOUNT SMT CONTACT WIRE TRIM DETAILS




WIRE STRIP LENGTH, ALL STYLES



70-9296-001-103-006



70-9296-001-113-006



70-9296-001-123-006



70-9296-001-133-006

NOTES:

- 1. FOR FULL ASSEMBLY PROCEDURE REFER TO APPLICATION NOTES 201-01-175.
- 2. THE SAME WIRE STRIP LENGTH APPLIES TO ALL STYLES.
- 3. STRANDED WIRES SHOULD BE TWISTED TO PREVENT SINGLE STRANDS
- BECOMING DETACHED WHEN INSERTED INTO CONTACT.
 4. SUITABLE FOR SOLID AND STRANDED WIRES 22AWG, 24AWG AND 26AWG. STRANDED WIRES 26AWG MAY REQUIRE TINNING TO AID INSERTION.

The Important Information/Disclaimer is incorporated in the catalog where these specifications came from or available online at www.avx.com/disclaimer/ by reference and should be reviewed in full before placing any order.